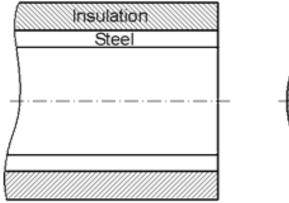
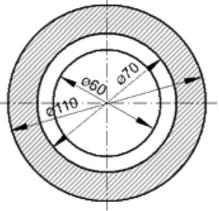
# **QuickField simulation report**

### Multi-layer coated pipe

Analysis of the heat flux at the internal diameter and calculation of the overall heat transfer coefficient (OHTC) of the system





This automatically generated document consists of several sections, which specify the problem setup and finite element analysis simulation results. Navigation links in the top of each page lead to corresponding sections of this report.

Problem description and QuickField simulation files: <u>https://quickfield.com/advanced/heat3.htm</u>

## **Problem info**

Problem type: Steady-State Heat Transfer Geometry model class: Axisymmetric Problem database file names:

- Problem: *heat3\_axisym.pbm*
- Geometry: *Heat3\_axisym.mod*
- Material Data: *Heat3.dht*
- Material Data 2 (library): none
- Electric circuit: none

Results taken from other problems:

• none

### **Geometry model**




Table 1. Geometry model statistics

	With Label	Total
Blocks	3	4
Edges	2	13
Vertices	0	10

Number of nodes: 3461.

## Labelled objects

There are following labelled objects in the geometry model (Material Data file could contain more labels, but only those labels that assigned to geometric objects are listed)

Inner Edge

• Outer Edge

Blocks:

Edges:

Vertices:


- <u>coating</u>
- <u>insulation</u>
- <u>steel</u>

•

Detailed information about each label is listed below.


Labelled objects: block "coating" There are (1) objects with this label

Thermal conductivity: lambda\_x=0.4 [W/(K\*m)], lambda\_y=0.4 [W/(K\*m)]




Labelled objects: block "insulation" There are (1) objects with this label

Thermal conductivity: lambda\_x=0.15 [W/(K\*m)], lambda\_y=0.15 [W/(K\*m)]




#### Labelled objects: block "steel" There are (1) objects with this label

## Thermal conductivity: lambda\_x=40 [W/(K\*m)], lambda\_y=40 [W/(K\*m)]




#### Labelled objects: edge "Inner Edge" There are (1) objects with this label

#### Temperature: T=-188.15 [K]



#### Labelled objects: edge "Outer Edge" There are (1) objects with this label

#### Temperature: T=-269.15 [K]

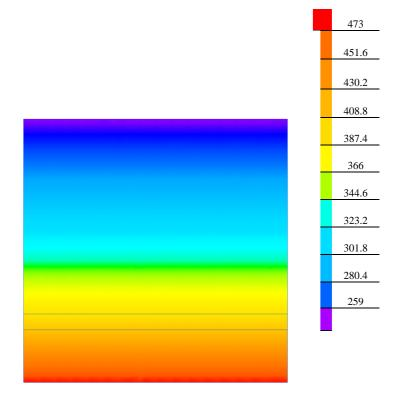


### **Results**

Field lines

### Results

#### Color map of Heat flux |F| [W/m2]



### Nonlinear dependencies

No non-linear dependencies are used in this problem data